# SCHOOL PERFORMANCE FACT SHEET CALENDAR YEARS 2015 & 2016

#### PhD in Clinical Social Work – 4-6 Years

### **On-Time Completion Rates (Graduation Rates)**

Includes data for the two calendar years prior to reporting.

Calendar Year	Number of Students Who Began the Program	Students Available for Graduation	Number of On-time Graduates	On-time Completion Rate
2015	3	3	0	0%
2016	4	4	2	50%

Student's Initials:	Date:			
Initial only after <b>v</b>	ou have had sufficient t	ime to read and	understand t	the information.


## **Job Placement Rates**

Because of the change in the Bureau's reporting regulations, which became effective on July 14, 2016, this institution was not required to collect the data for its 2016 and prior graduates.

This program may result in freelance or self-employment.

- The work available to graduates of this program is usually for freelance or selfemployment.
- This type of work may not be consistent.
- The period of employment can range from one day to weeks to several months.
- Hours worked in a day or week may be more or less than the traditional 8 hour work day or 40hour work week.
- You can expect to spend unpaid time expanding your networks, advertising, promoting your services, or honing your skills.
- Once graduates begin to work freelance or are self-employed, they will be asked to
  provide documentation that they are employed as such so that they may be counted as
  placed for our job placement records.
- Students initialing this disclosure understand that either a majority or all of this school's graduates are employed in this manner and understand what comprises this work style.

Student's Initials	s: Date:			
Initial only after	you have had sufficient	time to read and ur	nderstand the info	ormation.




## **License Examination Passage Rates**

N/A

## **Salary and Wage Information**


	e Bureau's reporting regulations, which became effective on July 14, of required to collect the data for its 2016 and prior graduates.
Student's Initials:	Date:
Initial only after you have	had sufficient time to read and understand the information.
	Cost of Educational Program
	m for students completing on-time in 2016: \$73,500 (4-year ear completion). Additional charges may be incurred if the program
Student's Initials:	Date:
	had sufficient time to read and understand the information.
	Federal Student Loan Debt
	titute are not eligible for federal student loans. This institution does nt of Education criteria that would allow its students to participate in s.
Student's Initials:	Date:
	had sufficient time to read and understand the information.



This fact sheet is filed with the Bureau for Private Postsecondary Education. Regardless of any information you may have relating to completion rates, placement rates, starting salaries, or license exam passage rates, this fact sheet contains the information as calculated pursuant to state law.


Any questions a student may have regarding this fact sheet that have not been satisfactorily answered by the institution may be directed to the Bureau for Private Postsecondary Education at 2535 Capitol Oaks Drive, Suite 400, Sacramento, CA 95833, <a href="https://www.bppe.ca.gov">www.bppe.ca.gov</a>, toll-free telephone number (888) 370-7589 or by fax (916) 263-1879.

Student Name – Print	_	
Student Signature	Date	
School Official		



#### **Definitions**

- "Number of Students Who Began the Program" means the number of students who began a program who were scheduled to complete the program within 100% of the published program length within the reporting calendar year and excludes all students who cancelled during the cancellation period.
- "Students Available for Graduation" is the number of students who began the program minus the number of students who have died, been incarcerated, or been called to active military duty.
- "Number of On-time Graduates" is the number of students who completed the program within 100% of the published program length within the reporting calendar year.
- "On-time Completion Rate" is the number of on-time graduates divided by the number of students available for graduation.
- "150% Graduates" is the number of students who completed the program within 150% of the program length (includes on-time graduates).
- "150% Completion Rate" is the number of students who completed the program in the reported calendar year within 150% of the published program length, including on-time graduates, divided by the number of students available for graduation.
- "Graduates Available for Employment" means the number of graduates minus the number of graduates unavailable for employment.
- "Graduates Unavailable for Employment" means the number of graduates who, after graduation, die, become incarcerated, are called to active military duty, are international students that leave the United States or do not have a visa allowing employment in the United States, or are continuing their education in an accredited or bureau-approved postsecondary institution.
- "Graduates Employed in the Field" means graduates who beginning within six months after a student completes the applicable educational program are gainfully employed, whose employment has been reported, and for whom the institution has documented verification of employment. For occupations for which the state requires passing an examination, the six months period begins after the announcement of the examination results for the first examination available after a student completes an applicable educational program.
- "Placement Rate Employed in the Field" is calculated by dividing the number of graduates gainfully employed in the field by the number of graduates available for employment.
- "Number of Graduates Taking Exam" is the number of graduates who took the first available exam in the reported calendar year.
- "First Available Exam Date" is the date for the first available exam after a student completed a program.
- "Passage Rate" is calculated by dividing the number of graduates who took and passed the first available licensing exam after completing the program.
- "Salary" is as reported by graduate or graduate's employer.
- "No Salary Information Reported" is the number of graduates for whom, after making reasonable attempts, the school was not able to obtain salary information.



## **Student's Right to Cancel**

The student has the right to cancel this enrollment agreement and obtain a refund. You may cancel this enrollment agreement and receive a refund by providing a written notice to the Executive Administrator, The Sanville Institute, 2198 Sixth Street, Berkeley, CA 94710. If the student has received federal student financial aid funds, the student is entitled to a refund of moneys not paid from federal student financial aid program funds.